

Tizen Mobile UX Introduction

UX R&D Team, Samsung Electronics
Wonkyu Park



Demo Video



Table of Content

01 UI Overview

Lock / Home / Recent / Application / Notification

03 Design Pattern

App structure / Actions

02 Our Principles

Primary user goals / At a glance / Individual needs

04 Style

Icons / Colors / Typography

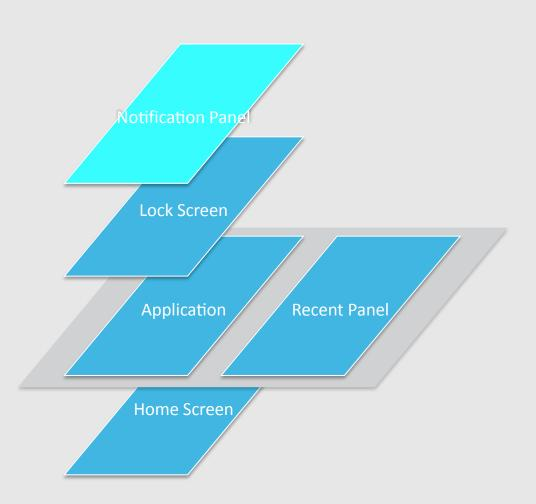




UI Overview

Core UI Components

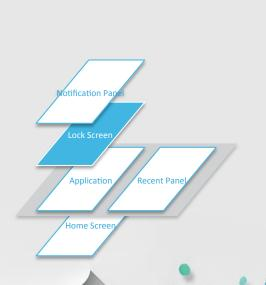
- Lock Screen
- Home Screen
- Application
- Recent panel
- Notification panel



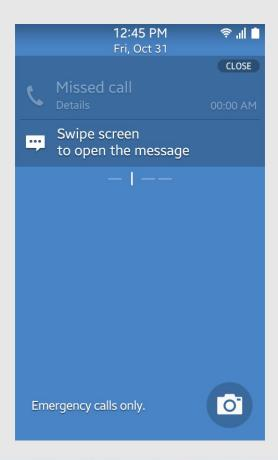


Lock screen

Simple and sophisticated look







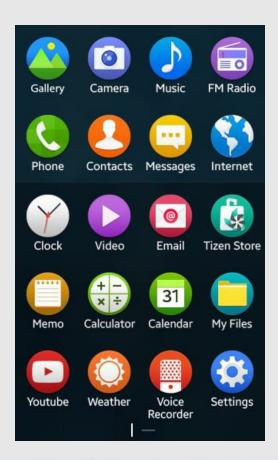
Home screen

12:45 PM

◎ 』

Structured and understandable







Recent Applications

Clear all

Internet

Contact

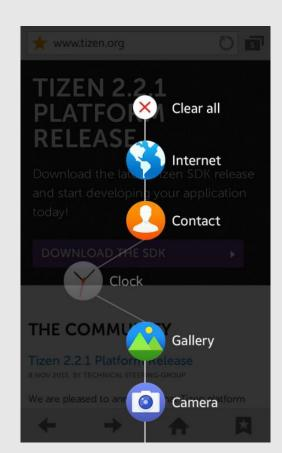
Clock

Gallery

Camera

Easy to jump between running apps or close the app



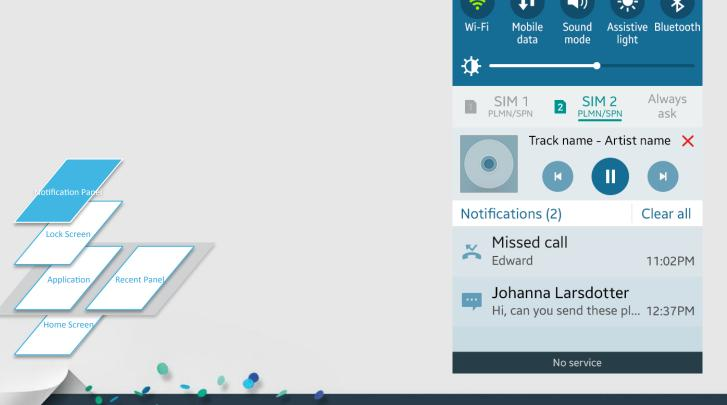




Notification Panel

Tue, 24 June

Showing overview and quick setting



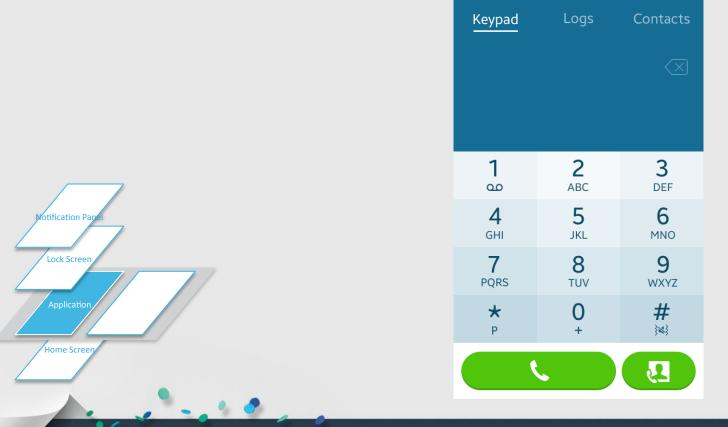
12:45 PM | 🌣

Application

12:45 PM

३ ៕ ■

New but familiar design based on principles





Our Principles

Design principles

- Focus on the primary user goals
- Ensure understanding at a glance
- Support curiosity & individual needs



Focus on the primary user goals

Put focus on the primary goal

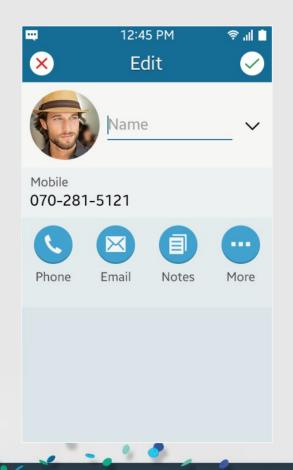


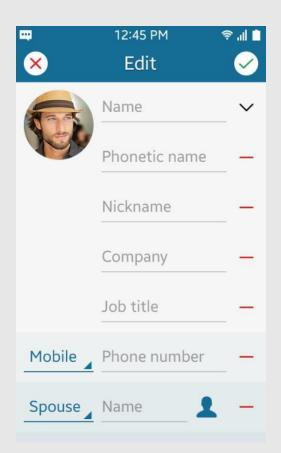




Focus on the primary user goals


The first screen should satisfy 80% of user needs

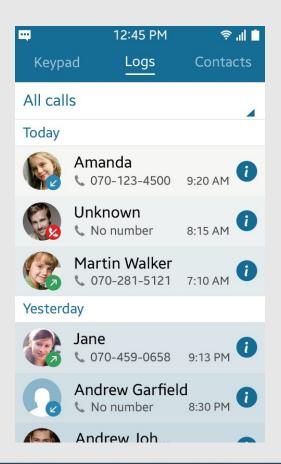




Focus on the primary user goals

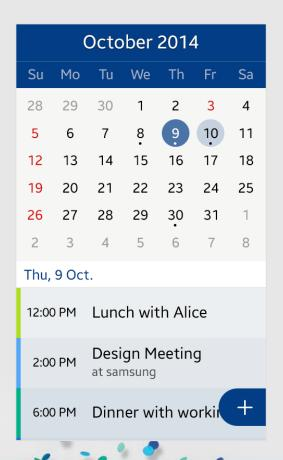
Provide the most important as defaults

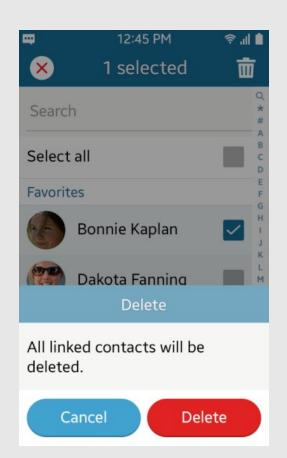




Ensure understanding at a glance

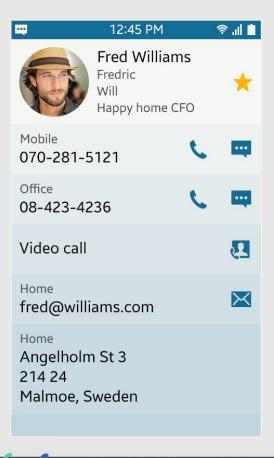
Create clear distinctions





Ensure understanding at a glance

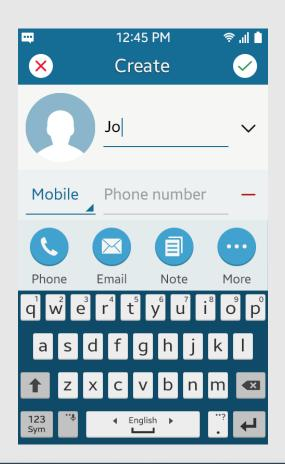
Display essential information first



Ensure understanding at a glance

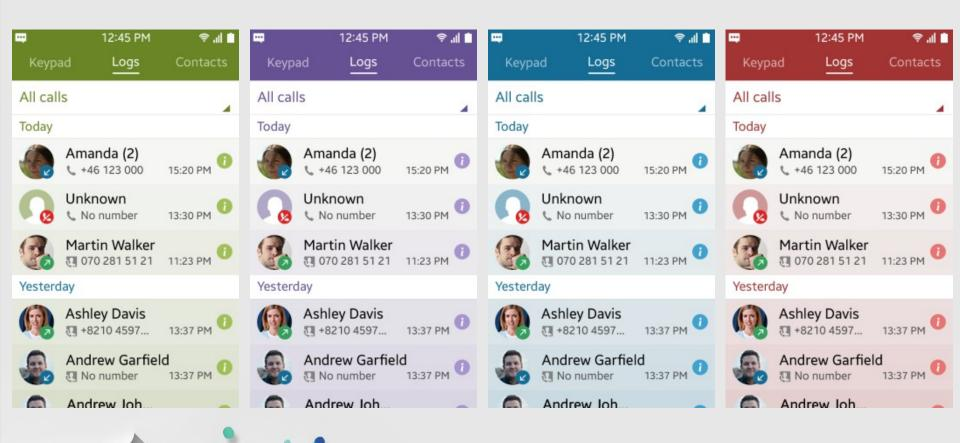
Show what is possible with consistent visual language





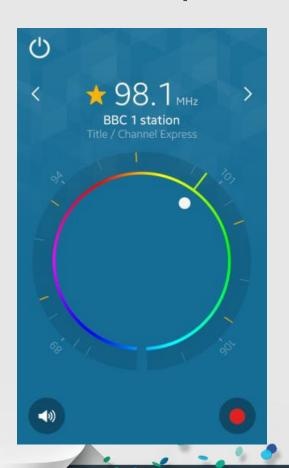
Support curiosity & individual needs

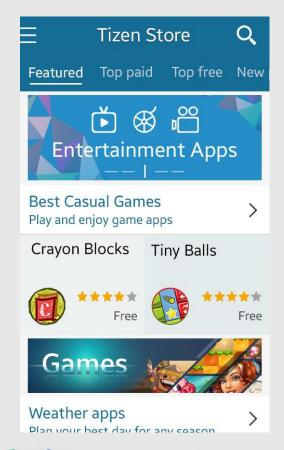
Let users express their own style



Support curiosity & individual needs

Put the emphasis on fun

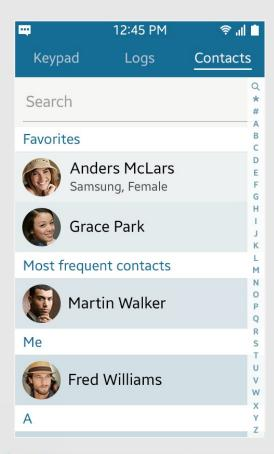






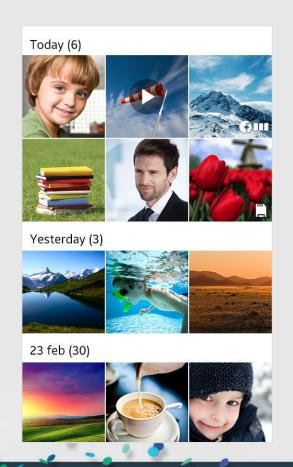
Support curiosity & individual needs

Learn the users preferences and adapt



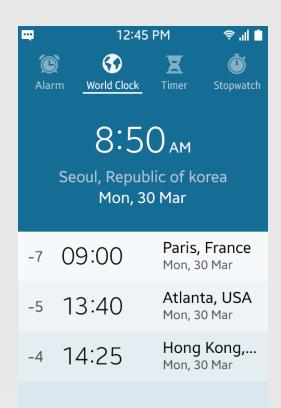


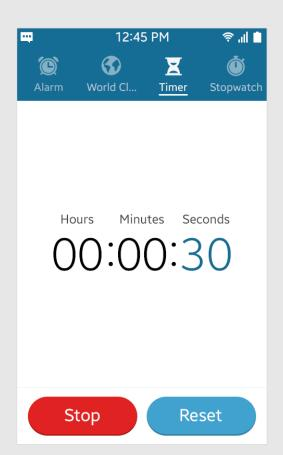
Item navigation



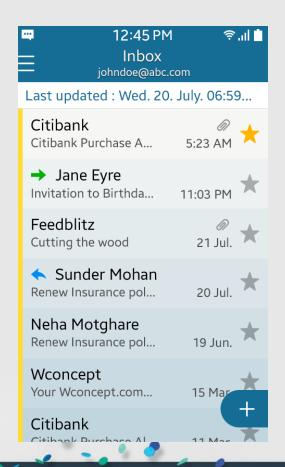


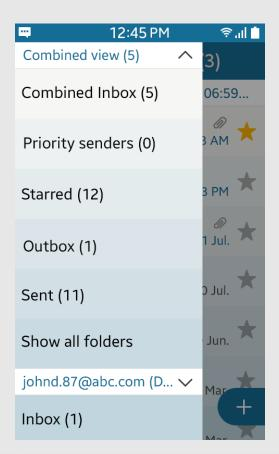
Tabs





Drawer





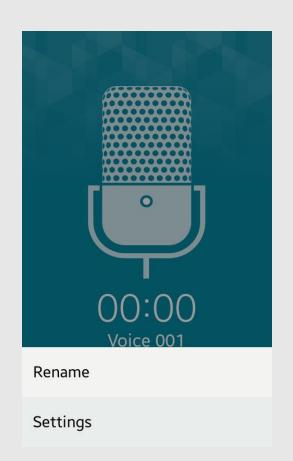
Single view

```
+123,456,789
   +123,456
=234,567,890
          X
   8
      9
 5 6
      3
```

Actions

Menu button

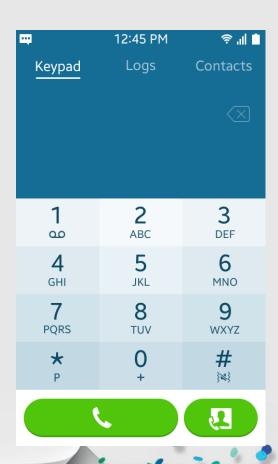


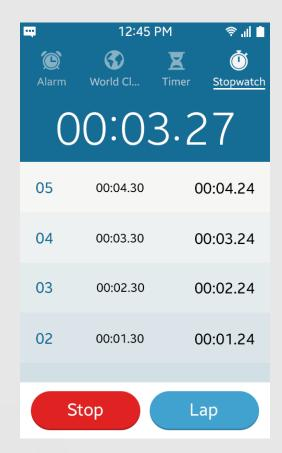


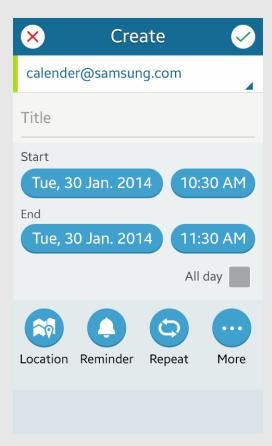


Actions

In-line actions





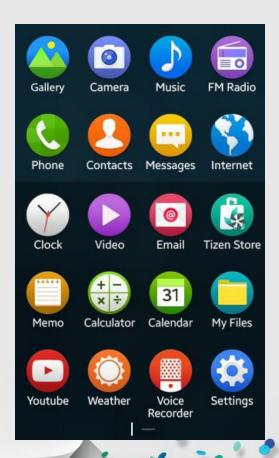


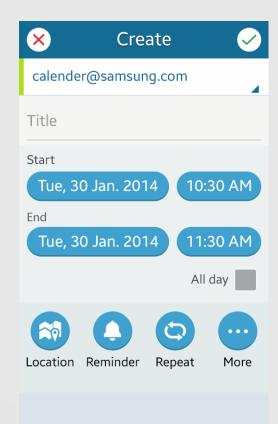


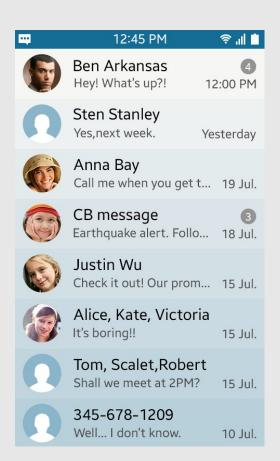
STYLE

Icon

Round shape







Colors

The point color is blue

Theme color	#166c95	Primary text	#000000	System color	#349e5b
Button color	#42a2cf	Secondary text	#4d4d4d	System color	#e12222
lcon	#73a7bf	Guide text	#7f7f7f		
Text, Icon	#ffffff	Dim color	#b2b2b2		



Typography

SAMSUNG SANS REGULAR

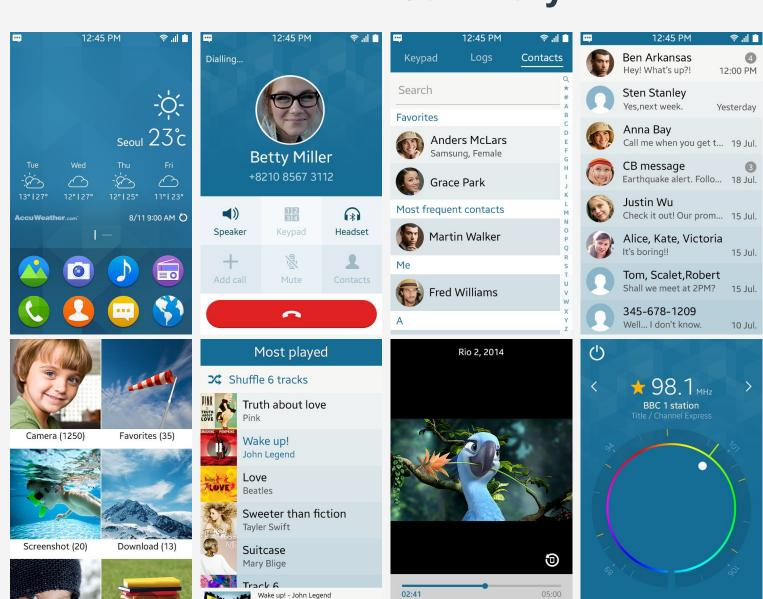
A B C D E F G H I J K L M N O P Q R S T U V W X Y Z 1 2 3 4 5 6 7 8 9 0 abcdefghijklmnopqrstuvwxyz

SAMSUNG SANS LIGHT

A B C D E F G H I J K L M N O P Q R S T U V W X Y Z 1 2 3 4 5 6 7 8 9 0 abcdefghijklmnopqrstuvwxyz



Summary







, A



10

31





fil!:mlmiil.9fil!:mlmiil.9fil!:ml

TIZENTF:At II\$ (..t fi)